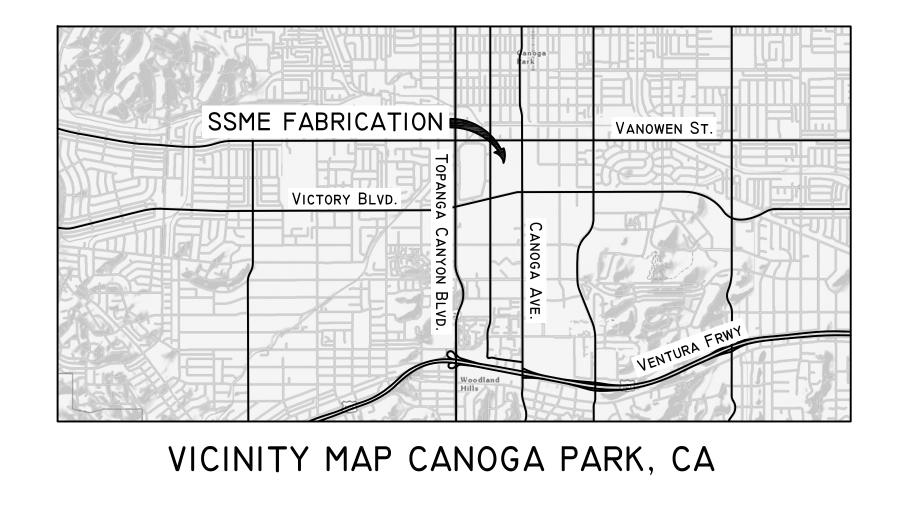
Space Transportation System Space Shuttle Main Engine



Orbiter Discovery just after launch of STS-63 from Kennedy Space Center, Florida. Image courtesy of NASA Johnson Space Center. Photographer unknown



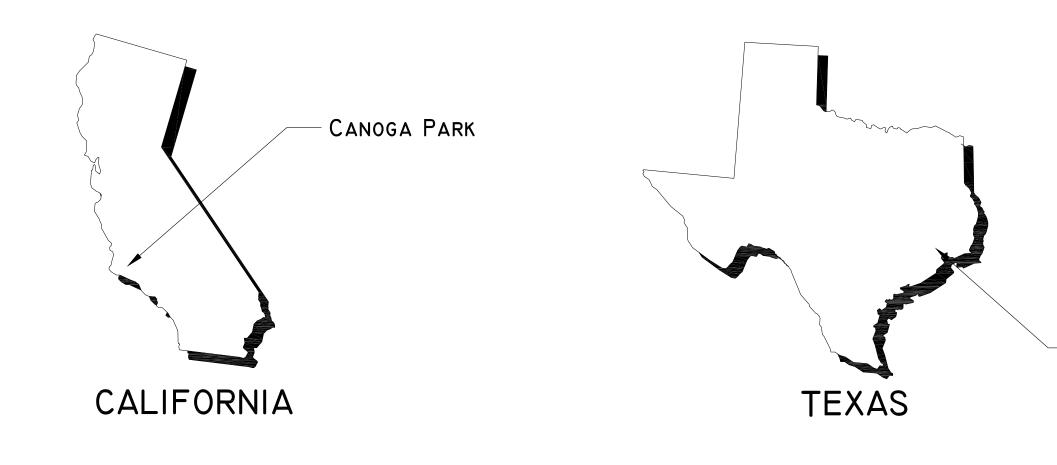
The Space Shuttle used three Space Shuttle Main Engines (SSMEs) mounted to the orbiter. The SSME was designed and developed under a contract with the NASA Marshall Space Flight Center, Huntsville, Alabama. The contract was awarded in 1971 to the Rocketdyne Division of North American Rockwell Corp., Canoga Park, California. In late 2005, Pratt & Whitney purchased Rocketdyne from the Boeing Company. Rocketdyne was combined with the rocket engine contingent of Pratt & Whitney, West Palm Beach, Florida to form a division named Pratt & Whitney Rocketdyne.

The SSME was a large reusable liquid rocket engine which used liquid hydrogen as fuel and liquid oxygen as oxidizer. Both propellants were stored in the External Tank. The SSME operated using the staged-combustion cycle, meaning propellants were initially burned in preburners in order to power the high-pressure turbopumps and were then burned again at a higher mixture ratio in the main combustion chamber. This cycle yielded a specific impulse substantially higher than previous rocket engines thus minimizing volume and weight for the integrated vehicle. Along with high efficiency and low weight came system complexity, high turbopump speeds, high chamber pressures, and a high thrust-to-weight ratio of sixty-six at full power level.

The SSME had a nominal burn time in flight of approximately 8.5 minutes. The engines were required to operate at any power level between 67% and 109% of rated power level (RPL), though the majority of ascent was spent at 104.5% RPL. The engine was throttled down early in ascent to minimize the structural loads on the vehicle when maximum dynamic pressure was reached. The engines throttled down again near Main Engine Cut-Off when the thrust was reduced in order not to exceed a 3G (three times the force of gravity) acceleration on the crew and cargo. Operation at 109% RPL was required for several abort modes which were never used in flight. The engine employed closed-loop control on both chamber pressure and mixture ratio. The control system employed redundancy known as fail-op/fail-safe which required the engines to operate normally for the first control failure (fail operational or fail-op) and then to shut down safely for the second failure (fail safe).

The SSMEs were attached to the vehicle's thrust structure via a gimbal bearing. This bearing provided an attachment point while allowing the engine to pivot on two axes. Each engine had two hydraulic actuators attached from the SSME main combustion chamber to the Orbiter's thrust structure. These were used for vehicle steering (roll, pitch, and yaw) movements. Vehicle steering was accomplished using both the SSMEs and Reusable Solid Rocket Boosters (RSRBs) during first stage operation and by the SSMEs alone after separation of the RSRBs.

The SSMEs operated successfully during all 135 flights due in large part to extensive ground testing which was used to fully characterize performance and to establish acceptable life limits. Over a million seconds of test and flight time were accumulated. The majority of the testing occurred at Stennis Space Center (SSC). Post-flight inspections and data assessment were integral to understanding in-flight performance of the hardware.







This recording project is part of the Historic American Engineering Record (HAER), a long-range program to document historically significant engineering, industrial, and maritime works in the United States. The HAER program is administered by the National Park Service, U.S. Department of the Interior. The Space Transportation System recording project was cosponsored during 2011 by the Space Shuttle Program Transition and Retirement Office of the Johnson Space Center (JSC), with the guidance and assistance of Barbara Severance, Integration Manager, JSC, Jennifer Groman, Federal Preservation Officer, NASA Headquarters and Ralph Allen, Historic Preservation Officer, Marshall Space Flight Center. The field work and measured drawings were prepared under the general direction of Richard O'Connor, Chief, Heritage Documentation Programs, National Park Service. The project was managed by Thomas Behrens, HAER Architect and Project Leader. The Space Transportation System Recording Project consisted architectural delineators, John Wachtel, Iowa State and Joseph Klimek, Illinois Institute of Technology. This documentation is based on high-definition laser scans provided by Smart GeoMetrics, Houston, Texas and documentation provided by NASA's Headquarters, Johnson Space Center and Marshall Space Flight Center. Written historical and descriptive data was provided by Archaeological Consultants Inc., Sarasota, Florida. Large-format photographs were produced by NASA's Imaging Lab at Johnson Space Center in Houston Texas with supplimental images provided by Jet Lowe, HAER photographer.

HUNTSVILLE

FLORIDA

KENNEDY SPACE

CENTER

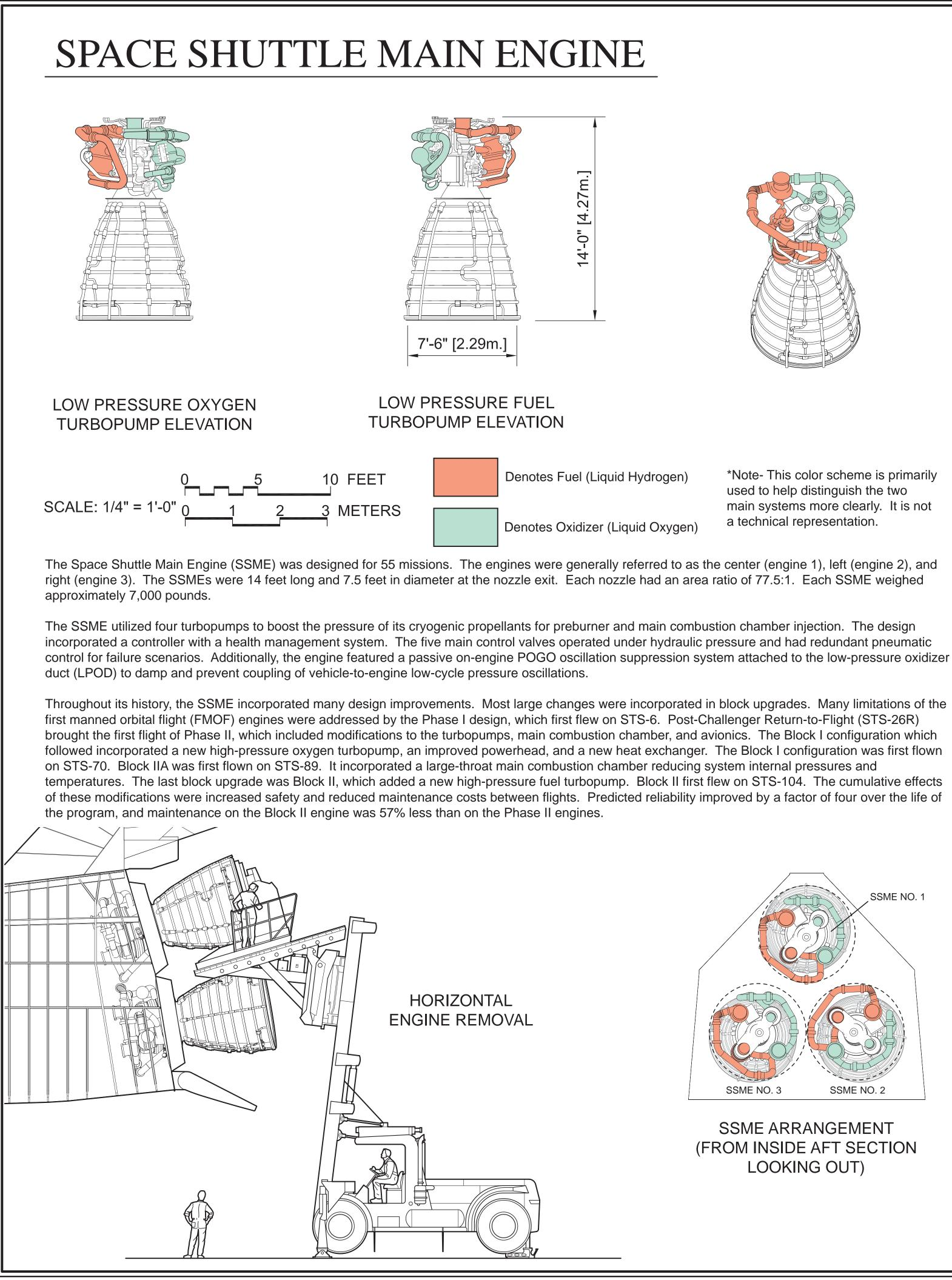
EXAS NGINE Ш MAIN SHUT SYS N SPACE HAF RANSPORTATION SPACI -SUOH

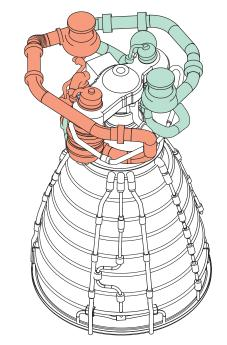
> NATIC TATES

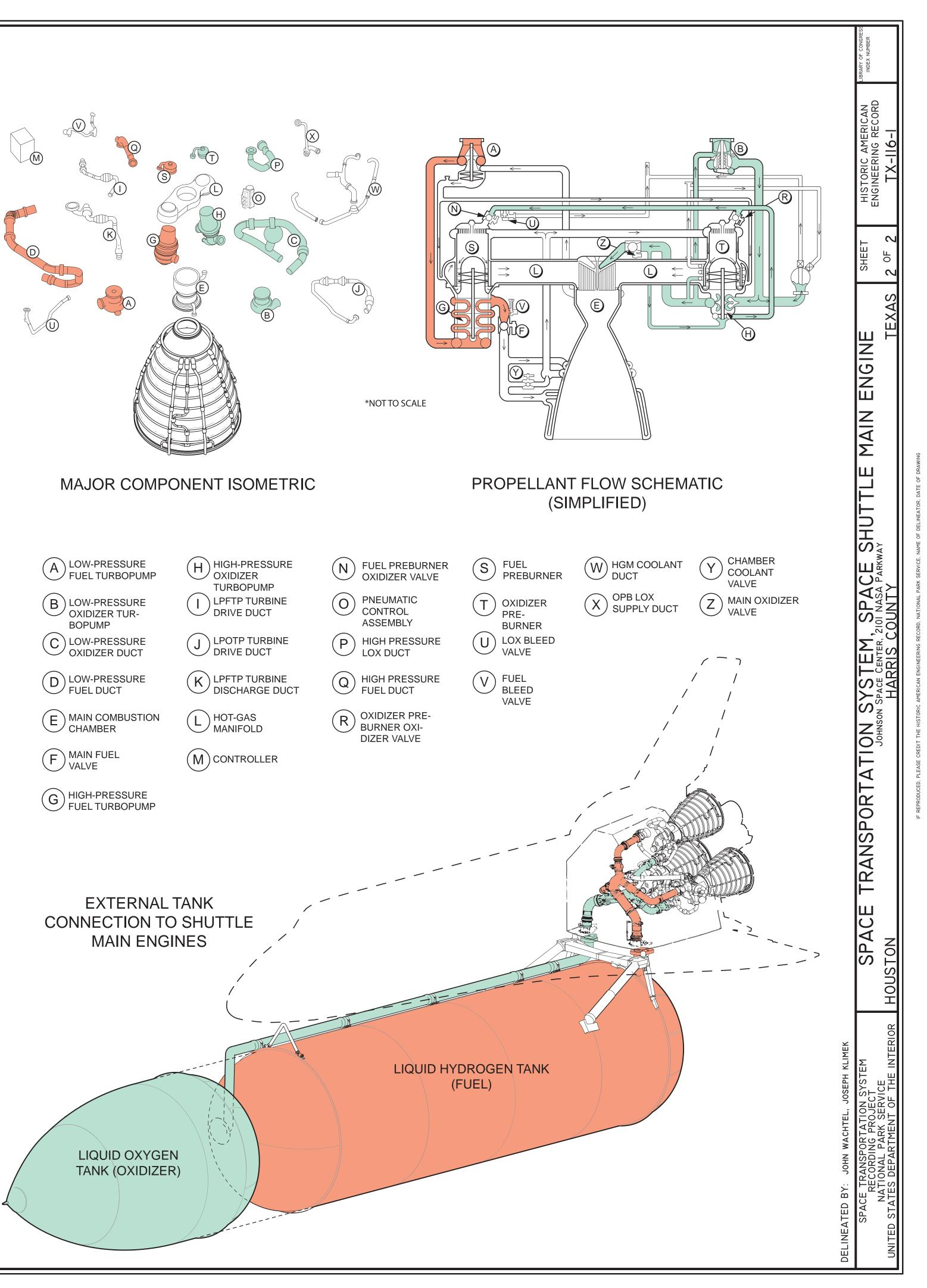
VTED BY:

HOUSTON

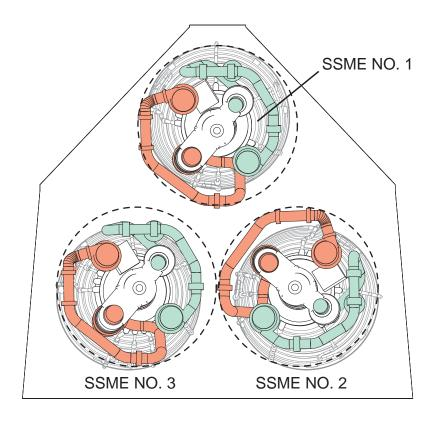
ALABAMA







*Note- This color scheme is primarily used to help distinguish the two main systems more clearly. It is not a technical representation.



SSME ARRANGEMENT (FROM INSIDE AFT SECTION LOOKING OUT)

